# **Boyd Group Services Inc.**

Q3 2023 Fact Sheet

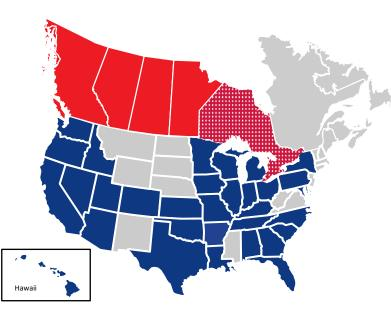


#### **PROFILE**

Boyd Group Services Inc. ("BGSI"), through its operating company, The Boyd Group Inc. and its subsidiaries ("Boyd" or the "Company"), is one of the largest operators of non-franchised collision repair centers in North America in terms of number of locations and sales. The Company currently operates locations in Canada under the trade names Boyd Autobody & Glass and Assured Automotive, as well as in the U.S. under the trade name Gerber Collision & Glass. The Company is also a major retail auto glass operator in the U.S. under the trade names Gerber Collision & Glass, Glass America, Auto Glass Service, Auto Glass Authority and Autoglassonly.com. In addition, the Company operates a third-party administrator, Gerber National Claims Services ("GNCS"), that offers glass, emergency roadside and first notice of loss services. The following is a geographic breakdown of the collision repair locations, including intake centers, and trade names.

#### **COLLISION LOCATIONS**

## 907 Locations Across North America









The number of collision locations include 33 intake locations in Canada, and 3 intake locations and two fleet locations co-located with collision repair centers in the U.S.

### MARKET FACTS

TSX Symbol: BYD.TO

Close Price (November 10, 2023): C\$243.90

**52-week Range:** C\$197.66-256.90

Shares Outstanding: 21.5M

Market Capitalization: C\$5,237.1M

Annualized Dividend (per share): C\$0.600

Current Yield: 0.25%

#### **MANAGEMENT**

**Timothy O'Day** President & CEO

**BOYD AUTOBODY & GLASS (CANADA)** 

ASSURED AUTOMOTIVE (CANADA)

GERBER COLLISION & GLASS (U.S.)

14

12

4

46

75

67

45

42

38

37

36

35

34

33

30

27

25

22

22

20

13

12

12

11

11

11

10

8

6

5

5

4

3

1

780

⇒ British Columbia

Saskatchewan

**Total Locations** 

Manitoba

Ontario
Total Locations

Florida

→ Illinois

Michigan

California

New York

Wisconsin

Georgia

Ohio

Indiana

Arizona

Colorado

Louisiana

Maryland

Missouri

Kansas

Oregon

Alabama

Minnesota

Hawaii

Iowa

Idaho

Kentucky

**Total Locations** 

⇨

Utah

Arkansas

Pennsylvania

Tennessee

South Carolina

Texas Oklahoma

Washington

Jeff Murray

Executive Vice President & CFO

Brian Kaner

Executive Vice President & COO Collision

#### **DIRECTORS**

David Brown (Independent Chair)

Brock Bulbuck Robert Espey Christine Feuell Robert Gross John Hartmann Violet Konkle Timothy O'Day

William Onuwa Sally Savoia

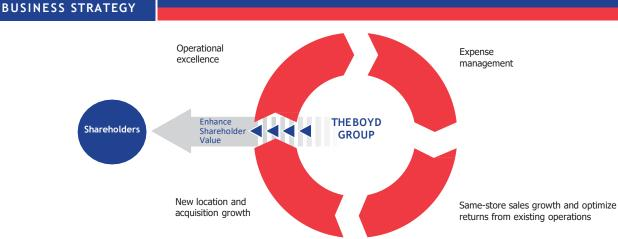
#### CONTACT INFORMATION

Corporate Headquarters The Boyd Group Inc. 1745 Ellice Avenue, Unit C1 Winnipeg, Manitoba R3H 1A6

Tel: 204·895·1244 Fax: 204·895·1283

info@boydgroup.com www.boydgroup.com

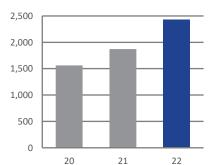
#### .



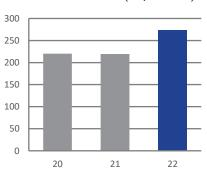


#### FINANCIAL SUMMARY

#### SALES (US\$ millions)



#### ADJUSTED EBITDA\* (US\$ millions)



#### Three months ended

#### Nine months ended

(in US\$ millions, except per share and % amounts)	September 30, 2023	September 30, 2022	September 30, 2023	September 30, 2022
Sales	\$737.8	\$625.7	\$2,206.0	\$1,795.2
Gross Profit	\$333.8	\$282.3	\$1,003.6	\$805.2
Adjusted EBITDA*	\$94.0	\$73.0	\$274.0	\$198.8
Adjusted EBITDA Margin*	12.7%	11.7%	12.4%	11.1%
Adjusted Net Earnings*	\$21.5	\$12.1	\$69.7	\$27.8
Adjusted Net Earnings* per share	\$1.00	\$0.56	\$3.25	\$1.29

<sup>\*</sup>Adjusted EBITDA, Adjusted EBITDA Margin, Adjusted Net Earnings and Adjusted Net Earnings per share are non-GAAP financial measures and ratios and are not standardized financial measures under International Financial Reporting Standards and might not be comparable to similar financial measures disclosed by other issuers. For additional details, including a reconciliation of each non-GAAP financial measure to its nearest GAAP equivalent, please see "Non-GAAP Financial Measures and Ratios" in Boyd's MD&A filing (dated November 10, 2023) for the period ended September 30, 2023. A copy of Boyd's MD&A filing (dated November 10, 2023) for the website (www.sedarplus.ca)

#### **INVESTOR RELATIONS**

Timothy O'Day President & CEO Boyd Group Services Inc. 847-410-6002 tim.oday@boydgroup.com

Jeff Murray

Executive Vice President & CFO Boyd Group Services Inc. 204·594·1773 jeff.murray@boydgroup.com

Craig MacPhail Investor Relations 416·586·1938 cmacphail@national.ca

#### **ANALYST COVERAGE**

Chris Murray ATB Capital Markets

**Tamy Chen** BMO Capital Markets

Krista Friesen

CIBC World Markets

Jeff Fenwick

Cormark Securities

Gary Ho

Desjardins

Kate McShane Goldman Sachs & Co.

Bret Jordan Jefferies

Jonathan Lamers Laurentian Bank Securities

Zachary Evershed
National Bank Financial

Steve Hansen Raymond James

Sabahat Khan RBC Capital Markets

Michael Doumet Scotia Capital

Derek J. Lessard
TD Securities

#### SUMMARY

#### **STABILITY**



- ✓ Strong balance sheet
- / Insurer preference for MSOs
- ✓ Recession resilient



GROWTH



- √ US\$41.0 billion fragmented industry
- ✓ High ROIC growth strategy
- ✓ Market leader/consolidator in North America

Focus on enhancing shareholders' value





√ 5-year total shareholder return of 106.83%

